
Agate


brick mosaic glass tile








Blue GLAAGBL62



Dark Grey GLAAGDG62



Light Grey GLAAGLG62



White GLAAGWH62

APPLICATION	INTERIOR			EXTERIOR		
	R	LC	НС	R	LC	НС
Walls/Backsplashes	X	Χ	Х			
Wet Areas*	X	X	Χ			
Countertops						
Submerged Areas**	X	X	X			

LC - Light Commercial HC - Heavy Commercial

INSTALLATION	СВ	EB*	
Mortar	X	X	
Grout	Χ	X	

CB - Cement Base

EB - Epoxy Base

Glass Tile may be susceptible to scratching in handling and installation, as well as use. Expect variation of color from production run TCNA HANDBOOK for more specific information regarding installation.

MAINTENANCE

Use a non-abrasive cloth and nuetral detergents for cleaning. Avoid acid detergents, chemicals and solvents.